



Joseph Berres's *Phototyp*: Printing Photography in the Service of Science

• MARTIN JÜRGENS, IOANNIS VASALLOS, LÉNIA FERNANDES^{*} •

t is difficult today to conceive of an era when illustrated publications did not use photography to picture an event, a landscape or a person. And yet, only 180 years ago, illustrating a scientific article, an item in a daily newspaper or a multi-volume book series was a lengthy and expensive undertaking: an artist had to be employed to make an original drawing, this image had to be engraved on to a metal plate or woodblock, prints had to be hand pulled on a press, and these sheets had to be inserted into the binding of the publication one by one.

Imagine, then, a doctor of anatomy, examining samples of human tissue through a microscope at the University of Vienna in the eighteen-thirties, preparing illustrations for a professional publication. Born on 18 March 1796 in Hodonín (the present-day Czech Republic), Christian Joseph Berres¹ (fig. 1) had a meteoric career: having studied medicine in Vienna from 1813 to 1816, in 1817 he became Professor of Anatomy at the University of Lviv (present-day Ukraine) when he was just twenty-one. In October 1831 Berres was appointed Professor of Anatomy at the University of Vienna; this would prove to be his final post.2

By the time he was forty, Berres had already published a number of articles in medical journals, and in 1837, his magnificent book *Anatomie der mikros*- Fig. 1 JOHANN AND JOSEPH NATTERER, Portrait of Joseph Berres, 1840. Daguerreotype, 84 x 63 mm (image). Vienna, Technisches Museum Wien, inv. no. BPA-007205. kopischen Gebilde des menschlichen Körpers was published to near universal praise.³ Most of his publications are illustrated with images of cells and internal organs as seen through the microscope - finely detailed drawings made by Berres's students Carl von Nagel (c. 1815-1874), Christian Voigt (1808-1890), and Joseph Hyrtl (1810-1894) (fig. 2).⁴ Berres was highly regarded among his colleagues and, though demanding in his requests, he was also known to be kind and paternal.5 He described himself as staunchly scientific, as evidenced in the Latin phrase that prefaces his book Anatomie: 'I have written this not to narrate, but to prove.'6 He strove for the highest quality illustrations, but remained very conscious of inevitable inaccuracies introduced by the artist's eye and hand.

A New Age

The announcement of photography, in the form of the daguerreotype, by François Arago (1786-1853) at a joint meeting of the Académie des sciences and the Académie des beaux-arts on 19 August 1839 in Paris changed the way the world would see itself for ever. It had suddenly become possible to record the scene in front of you as a sharp, detailed image on a silver plate, almost as if nature had depicted itself by means of light, a camera and some chemistry. It appeared as if the photo-



Fiq. 2

JOSEPH BERRES, 'Über den zarten Bau der Drüsen des menschlichen Körpers', 1840. Lithograph, 176 x 103 mm, in *Medicinische* Jahrbücher des kaiserl. königl. österreichischen Staates 32, Plate 6. Amsterdam, Rijksmuseum Research Library, no. 734 E 55. graphic image was a mirror of reality, untouched by the hand of the artist, objective and unadulterated. A man of science, Berres was immediately excited by this new technique and keen to provide accurate images of his microscopic samples to a larger public, giving photography its 'true and full application in practical life and in the service of science'.⁷ Photography promised to be the key to the faithful depiction of reality in the form of a printed image in a publication, so Berres familiarized himself with the physics, chemistry and practical handling of photographic apparatus through his associates in the 'Fürstenhofrunde', among them the daguerreotypists Anton Martin (1812-1882), Andreas von Ettingshausen (1796-1878), Franz Kratochwila (b. 1798), Joseph Natterer (1819-1862) and his brother Johann Natterer (1821-1900), who later all became well known.⁸ Although he wrote articles on the daguerreotype technique,⁹ there is no evidence that Berres actually owned a camera himself.

Berres's first view of a 'heliographed picture' (a daguerreotype) encouraged him to photograph microscopic images.10 With von Ettingshausen and Carl Schuh (1806-1863), he began experimenting with Schuh's newly invented 'hydro-oxygen gaslight' coupled with a microscope designed by Simon Plößl (1794-1868) and a simple mounted daguerreotype camera.¹¹ On 25 February 1840 they obtained a successful image of a crosssection of the plant Aristolochia, and four days later they presented their photomicrographs at the seventeenth meeting of the Kaiserliche und Königliche Gesellschaft der Wiener Ärtze.12 The only daguerreotype that has survived from this early period is the *Cross-Section of a Clematis Stem* by von Ettingshausen, dated 4 March 1840 (fig. 3).

There was, though, one problem: the daguerreotype was a unique object that could only be duplicated by rephotographing it, thereby creating a second daguerreotype. Berres believed he could overcome this; he had experience with printing images from his previous publications and probably had a good understanding of the techniques of preparing metal plates and lithographic stones for printing. He must have realized that the daguerreotype had the advantage of already holding an image on a sheet of metal; it essentially only needed to be converted, by etching, into an intaglio



Fig. 3 ANDREAS VON ETTINGSHAUSEN (in collaboration with CARL SCHUH, SIMON PLÖSSL and JOSEPH BERRES), Cross-Section of a Clematis Stem, 4 March 1840. Daguerreotype, 160 x 210 mm (plate). Vienna, Albertina, inv. no. Foto2004/63.

printing plate with fine crevices that could hold ink. By printing from a daguerreotype on to paper, Berres would be multiplying the 'fragile and evanescent' image, so prone to mechanical damage on the polished silver surface, for scientific and practical purposes.¹³ He would also, by the nature of the process of printing, automatically correct the reversed image inherent in the daguerreotype.

Berres was not the first to explore these ideas. In the first half of the eighteen-thirties, Louis Jacques Mandé Daguerre (1787-1851) himself experimentally immersed his plates in acid baths in an attempt to stabilize the vulnerable image.14 Then, on 14 October 1839, just two months after the announcement of the daguerreotype, Alfred Donné (1801-1878) presented prints obtained from etched daguerreotypes to the Académie des sciences in Paris.¹⁵ Berres acknowledged Donné's work in March 1840, but what he had read of it left him unconvinced, so he decided to independently pursue his own and - as he believed – better method.¹⁶ The details of Donné's process had been deposited in a sealed letter at the Académie, provoking Berres to comment that, in Paris, 'all their exertions are limited to producing imitations of daguerréotyphy [*sic*]' – an indication that the French were pursuing the production of engravings *after* daguerreotypes, but not direct etchings *of* daguerreotypes.¹⁷

First Experiments

In March and April 1840, Berres started experimenting with etching daguerreotype plates in nitric acid. Despite initial difficulties, he continued his trials on the 'immense number of daguerréotyphic [sic] specimens' that he had received from Schuh and Kratochwila.¹⁸ His first claim to success. on 5 April, is a photomicrograph of a plant cross-section, perhaps the Aristolochia.19 Six days later, he succeeded in etching a daguerreotype reproduction of a copper engraving, Female Figure.20 No plate or prints of either subject have survived (see Appendix I, a chronological listing of Berres's subjects and prints).

Reproducing artworks was common practice in early photography. This might at first glance seem to be at odds with photography's much-praised potential for the objective delineation of nature: why would one choose to reproduce a work of art, an artificial object created by the hand of man, instead of photographing a view of real life? In Berres's case, basic scientific practicality may be the simple answer: if the subject never changes and is not moving about, then its copies are much more comparable to each other in a series of experiments. Furthermore, reproducing a monochrome engraving of a painting, which is what Berres was doing (see figs. 4, 11-13), was much easier than photographing the painting itself, because there were no colours to render, only stark black lines. It was also simpler to have a small engraving in the studio – one of many that were made - than repeatedly accessing a large original painting. However, Berres also foresaw practical and economic applications of his process, such as the reproduction of written documents, maps and sketches; copies of art in any format; and making old and sensitive objects accessible to others without damaging them. His list of applications also envisioned the dissemination of printed views of cities, landscapes and military posts;21 indeed he later etched plates depicting buildings in Vienna. There is no evidence that Berres ever tried to etch his photomicrograph plates. These were probably too laborious to obtain and therefore too precious to be used for tests. He may have wanted to perfect his process first, before using it in his scientific work.

Spreading the News

Following his third successful etching on 12 April 1840, a reproduction of a painting called *The Smugglers*,²² of which no images are known, Berres felt confident enough to have his work publicly announced in a short note in

the Wiener Zeitung on 18 April, extravagantly describing his process as 'the second half of the great discovery of our time', the first being the invention of the daguerreotype.²³ A longer article describing his process in detail appeared two weeks later.24 Berres continued experimenting: on 30 April he made a print from an etched daguerreotype of a copper engraving, Girl with a Butterfly (fig. 4), and on the same day he communicated his results to the Kaiserliche und Königliche Gesellschaft der Wiener Ärtze.25 From that moment on, news of Berres's work was rapidly spread by national and international journals and newspapers, resulting in great - if not always realistic - enthusiasm for his 'method to infinitely multiply' photographic images.26 Over the next two years, to further publicize his work and also solicit private or government funding for his experiments, Berres asked influential associates to present his prints at the gatherings of learned societies, such as the Versammlung deutscher Naturforscher und Ärzte in Erlangen, the Royal Polytechnic Institution in London, and even the prestigious Académie des sciences in Paris.27

During the summer of 1840, Berres must have worked incessantly on improving his process, and his endeavours culminated in the production of the pamphlet Phototyp nach der Erfindung des Prof. Berres in Wien, published on 3 August 1840. This booklet, containing original prints and a printed essay on the virtues of the process, is today considered the first publication illustrated with photomechanical prints. Only three copies of *Phototyp* are known today, each of which holds a different selection of prints (see Appendix II). It is not clear whether Berres specifically selected certain subjects for the recipient of each copy, or whether he simply chose the most successful prints that he had available from his various plates. The Albertina in Vienna holds a copy inherited from



Fig. 4 Girl with a Butterfly, 30 April 1840. Print from etched daguerreotype, 99 x 72 mm (image). Amsterdam, Rijksmuseum, inv. no. BI-B-2644-2. the collection of the Graphische Lehrund Versuchsanstalt Wien. This copy was taken apart in the nineteen-eighties, but it originally included five prints.²⁸ The British Library copy, purchased from the sale of the Alexander von Humboldt Library in 1863 or 1865, has three prints.²⁹ The Rijksmuseum holds the copy that Berres sent to the Koninklijk-Nederlandsche Instituut van Wetenschappen, Letterkunde en schoone Kunsten in December 1840, following their request for its delivery after they had read about his work in the *Allgemeine Zeitung* of 18 August 1840.³⁰ This booklet, illustrated with four prints, was probably passed on to the antiquarian Frederik Muller in 1873, who then sold it to the Rijksprentenkabinet in 1890, from where it was transferred to the Rijksmuseum library.³¹

The print run of *Phototyp* cannot be established for certain: while most twentieth-century sources state that there were two hundred copies, this appears to stem from an interpretation by Erich Stenger (and later Helmut Gernsheim) of information given in Joseph Maria Eder's 1905 Geschichte *der Photographie*, which states that up to two hundred prints could be pulled from one plate.32 While Berres had experience with etching daguerreotypes, he seemed less connected to the printing part of the process and engaged the professional printer Heinrich Prey (c. 1813-1873): 'I have had my deeply etched silver plate ... printed 310 times.'33 This could explain why he recorded few details about printing the image in any of his many publications. He merely noted that, once the plate was etched, the shallow relief had to be handled with the utmost care or the printed image would be ruined. He recommended the use of a 'printingpress adapted to the softness of the plates' - which had yet to be invented and a 'remarkably fine, intensive printing ink' of undefined composition to capture the subtlety of his plates.34 Furthermore, the paper receiving the ink should have a smooth, even surface.

Reworking the Plates

The prints of *St Stephen's Cathedral* are especially interesting because they exist in various states (figs. 5, 6). Careful examination of the nine prints known today helps us understand how Berres worked and the order in which he made these prints. The left print shows the whole image and must

THE RIJKSMUSEUM BULLETIN



Fig. 5 St Stephen's Cathedral, 7 July 1840. Prints from etched daguerreotypes. Left: 158 x 119 mm (image). Vienna, Albertina, inv. no. FotogLv2000/ 26171. Centre: 99 x 120 mm (image). Hamburg, Hamburger Kunsthalle. inv. no. 1981/84. Right: 86 x 85 mm (image). Amsterdam, Rijksmuseum, inv. no. ві-в-2644-3.

therefore be one of the earliest prints, made before the plate was reworked. The centre print is an example of the St Stephen's Cathedral with lettering engraved into the plate below the image, and the right print has been trimmed and mounted on a secondary sheet. The plate marks of all untrimmed prints have the same ink marks and an irregularly bowed bottom left edge, and the dimensions of the plate marks are the same. To make the prints with engraved lettering, the bottom third of the image, which originally had poor contrast, must have been burnished off the plate and the inscription engraved in that area. The dark borders at the edge of the image formed by lines engraved into the plate by hand, already present in the earliest print, continue - barely visible - into the bottom half of the other prints as well. The clouds in the sky in the centre print must have been added by reworking the plate by hand, and they have not printed well in the later print on the right, probably

because the printing plate had become worn.³⁵ The trimmed prints show reworking that the other prints do not have: fine parallel lines are scratched into the printing plate in the area of the windows (fig. 6). As a result, these windows appear darker and have sharper contours. These reworked prints must have been made later than the untrimmed prints.

At least four other views of the city of Vienna were also made in this period in 1840: a detail of the façade relief figures of the Academy of Sciences (fig. 7), two different photographs of the Ferdinand's Bridge (figs. 8, 9), and a shot of buildings in a park (fig. 10).36 Given their crisp sharpness and high resolution, Berres describes his prints as having a 'singular character' and a 'resemblance to the daguerreotype' that is 'extreme'.37 The overall faintness of the image, the accurate reproduction of every scratch and blemish of the plate, and even the slight sheen of the ink on the paper contribute to this






Fig. 6 Detail of window from St Stephen's Cathedral (35x magnified). Top: window from print at Hamburger Kunsthalle (fig. 5, centre). Bottom: reworked window from print at Rijksmuseum (fig. 5, right).

perception. And yet, like *St Stephen's Cathedral*, the plates for these prints were reworked to improve the rendition of the image. In *Academy*, for example, vertical scratches in the plate can be seen as fine, dark lines above the left shoulder of the left figure; these enhance the outline between the shoulder and the background. It appears that Berres's ideal of the photographic image as an objective rendering of a scene that presents itself to the camera had to

> Fig. 7 Academy of Sciences, before August 1840. Print from etched daguerreotype, 106 x 80 mm (image). Vienna, Albertina, inv. no. FotogLv2000/ 1720.








be compromised by the reality of the inadequacy of his technique: the etched daguerreotype simply could not deliver the expected quality, so the printmaker had to fall back on traditional methods of reworking the plate.

Berres continued to reproduce graphic artworks. The prints of Judith and Holofernes (fig. 11) and *The Monastery Soup* (fig. 12) – the Rijksmuseum has the only known copy of the latter print – look rather 'shadowy and very indistinct', as a contemporary critic put it.38 Berres was dealing with the difficulties of rendering dark tones in printed images without the use of an aquatint grain. The shallowly etched shadow areas of the plate could not hold enough ink and therefore tended to print too light, and the lighter areas, which would normally wipe clean on the intaglio plate, must have been slightly rough and therefore retained the ink, rendering muddied highlights in the print.

Fig. 8 Ferdinand's Bridge, before August 1840. Print from etched daguerreotype. Print sent by Joseph Berres to William Henry Fox Talbot, 103 x 122 mm (image). London, British Library, inv. no. 01838 (LA6148).

Fig. 9 Ferdinand's Bridge, before August 1840. Print from etched daguerreotype. Alternative view, 105 x 105 mm (image). Vienna, Collection Helfried Seemann. Fig. 10 View of Vienna (?), before August 1840. Print from etched daguerreotype, 120 x 164 mm (image). Vienna, Collection Helfried Seemann.

- Fig. 11
 Judith and
 Holophernes,
 before August 1840.
 Print from etched
 daguerreotype,
 124 x 102 mm (image).
 Amsterdam,
 Rijksmuseum,
 inv. no. BI-B-2644-1.
- Fig. 12
 The Monastery Soup, before August 1840.
 Print from etched daguerreotype, 95 x 130 mm (image).
 Amsterdam, Rijksmuseum, inv. no. BI-B-2644-4.







THE RIJKSMUSEUM BULLETIN



Fig. 13 Cupid Carving a Bow, before August 1840. Print from etched daguerreotype, 105 x 86 mm (image). Vienna, Albertina, inv. no. FotogLv2000/ 1718.

It may have been these technical problems that lead Berres to collaborate with the professional engraver Joseph Axmann (1783-1873) in the years that followed the publication of *Phototyp*. The prints associated with Axmann, Cupid Carving a Bow (fig. 13), Venice as It Was (figs. 14, 15), and two variants of Joseph Square (figs. 16, 17), often carry the note 'deeply etched', indicating that the plates were probably etched more often and deeper than the previous plates that Berres had been making by himself.39 The plates could hold more ink and print darker, and most of these subjects are available in multiple states that show extensive reworking by hand, giving them a different appearance than the former Berres prints. The prints of





JOSEPH BERRES'S PHOTOTYP: PRINTING PHOTOGRAPHY IN THE SERVICE OF SCIENCE

Fig. 14 Venice as It Was, 1843 (reworked until 1846). Produced in collaboration with JOSEPH AXMANN, FRANZ THEYER and HEINRICH PREY. Electroplated daguerreotype, etched and reworked; or copper electrotype of an etched daguerreotype, 168 x 119 mm (plate). Vienna, Wien Museum, inv. no. нмw-56447.

Fig. 15 Venice as It Was, 1843-46. Print from Wien Museum plate (fig. 14), 130 x 100 mm (image). Vienna, Wien Museum, inv. по. нмw-99018.



Erste Leistung.

IDA GUU BIRHAD OTVP, nade négenen Erindungen gésüstv. Professor Joseph Edlen von Berres, tis focitat v. Joseph Armann k. k. Kupforstocher. Midipi.in F.Theyer's gabe art. Anstall in Man.

Gedrackt bei H.Prey.

< Fig. 16 Joseph Square. Probably printed by JOSEPH AXMANN from etched daguerreotype. 1 July 1844, 121 x 144 mm (image). Vienna, Albertina, inv. no. DG2006/173.

Fig. 17 Joseph Square. Probably printed by JOSEPH AXMANN from etched daguerreotype Alternative view, 1844, 105 x 130 mm (image). Vienna, Collection Helfried Seemann.



Venice as It Was, made after 1843, were made with inks of different hues and show skilled use of aquatint shading techniques. In addition, some of these prints have an engraved title above the image and an engraved caption below it. However, careful examination will always reveal areas with the fine, faint and sharp details of the original daguerreotype that we have come to associate with Berres's work.


Only one plate, which depicts Venice as It Was and has an explanatory inscription engraved into it, is known today, and it is held by the Wien Museum (inv. no. HMW-56447).40 However, this plate (fig. 14) does not look like an etched daguerreotype. Its reddish colour and bumpy, nodular back resemble that of a typical galvanic copper copy plate (an electrotype), but X-Ray Fluorescence Spectroscopy elemental analysis did detect traces of silver on the face. Could this be an original etched daguerreotype - but reworked and re-etched by Joseph Axmann and finally electroplated with copper? Since the silver surface of daguerreotypes was too soft for printing large editions, the options of electroplating the printing plates or even making galvanic copies in copper had indeed been discussed by Berres, but it remains unclear to what extent he was actually putting this into practice.41 Puzzlingly, one Venice as It Was print (Moravská Galerie, inv. no. C2504) has the same engraved title and caption, but different letter spacing than the other prints and the one extant plate. An inscription states that this is the 'last but one print from the original plate',42 which would indicate that the Wien Museum plate is in fact a copyplate after all, used to make the other prints of this subject that have engraved lettering. If so, it must have been made by Franz Theyer (1809-1871), who presented an electrotype copy of a Berres plate at the Twenty-First Meeting of Deutsche Naturforscher und Aerzte on 19 September 1843 in Graz.⁴⁴

Berres's Process Recreated

The English Literary Gazette of 2 May 1840 stated that Professor Dr Berres had discovered 'an extremely simple method' of creating impressions on paper from a daguerreotype.45 In theory, the principle of etching daguerreotypes and printing from them does indeed sound simple: the highlights of the daguerreotype image, formed by minute silver-mercury amalgam particles, act as an inhibitor to the nitric acid etchant, which reacts with the pure silver shadow areas first. The acid converts the daguerreotype into an intaglio printing plate, on which the shadows are etched deep enough to hold ink, and the highlights essentially remain un-etched and can therefore be wiped clean of ink (fig. 18).

Berres's experiments were described in a number of newspapers, journals, books and hand-written notes. Most descriptions include details about the materials, the chemicals and the parameters necessary to successfully etch a daguerreotype.⁴⁶ The details were enthusiastically copied in other publications, but often with inaccuracies or misinterpretations. By December 1840, Berres had provided further variants of the etching process.⁴⁷ However, it proved difficult for us today to understand his quantitative parameters – particularly regarding

Fig. 18 Schematic crosssections of a daguerreotype before and after etching.



JOSEPH BERRES'S PHOTOTYP: PRINTING PHOTOGRAPHY IN THE SERVICE OF SCIENCE

Fig. 19 MARINUS ORTELEE after a drawing by TINE THÖRIG after a photograph by HENNI VAN BEEK, View of the Rijksmuseum, 2016. Pure silver daguerreotype for etching experiments, 180 x 130 mm (plate). Amsterdam, Rijksmuseum.




the use of nitric acid – and his experimental instructions. The only way to fully comprehend Berres's process was to attempt to put it into practice for the first time since the eighteen-forties.

We first needed to determine the correct values and units that Berres had worked with. While he had initially experimented on silver-plated copper, the typical plate material used for making daguerreotypes, Berres later switched to pure silver plates, with which he claims to have obtained better results.⁴⁸ Our initial etching tests were also more satisfactory on pure silver, so a contemporary daguerreotypist was asked to create ungilded daguerreotypes on pure silver plates as etching samples (fig. 19).⁴⁹ Berres must have been using ungilded daguerreotypes, at least at the beginning, since Hippolyte Fizeau's (1819-1896) gilding method was not made until after Berres had published *Phototyp.*⁵⁰

According to Berres's instructions, the first step is the 'permanent fixing' of the image.⁵¹ This requires exposing the daguerreotype to warm nitric acid vapours and subsequently immersing the plate in a solution of nitric acid, in which silver or copper has previously been dissolved. However, our initial experiments did not give any constructive results. Scanning Electron Microscopy analysis of the treated samples showed no alteration of the image chemistry, but instead a minimal etching of the surface. Since the ungilded daguerreotype image is known to be extremely sensitive to the touch, Berres's 'permanent fixing' may simply mean a physical stabilization of the delicate image on the plate.

The second and major step is the actual etching of the image. Berres recommended varnishing the parts of the plate that should not be etched, such as the edges and the back. He also described the use of gum arabic to cover the image surface, which in practice delays the etching but produces better images.52 The plate is submerged in a weak nitric acid solution, the strength of which is gradually increased until the image shadows begin to etch. Berres identified this as 'the decisive moment, and upon it must be bestowed the deepest attention'. To ensure uniform etching, the solution should be gently stirred, and the plate must often be lifted out of the solution.53 Once the etching is sufficiently deep, the plate should be removed and rinsed with distilled water and dilute ammonia.54

Our first experiments were promising, even though the etching was not very deep. It was evident that the acid had etched the shadows faster than the highlights, creating a relief of deeper and rougher shadows and higher and





smoother highlights (fig. 20). Unfortunately, subsequent results were inconsistent. The efficacy of the acid was progressively more difficult to control. It soon became clear that, during the few months of experimentation, the daguerreotype's natural aging - the oxidation of the plate's surface by air was retarding the etching. Consequently, the daguerreotypist made new plates on both solid silver and silverplated copper and etched them immediately after development and fixing. Although the results were satisfactory (figs. 21, 22), they could only be achieved by revising and modifying a number of Berres's original steps.

Fig. 20 MARINUS ORTELEE, View of the Rijksmuseum, 2016. Detail of a test sample from the daguerreotype in fig. 19 (16x magnified). Top: before etching. Bottom: after etching.





These newly etched daguerreotypes could be inked up and printed on a traditional intaglio press. Examination of the historic prints from the Rijksmuseum and other collections revealed that Berres had often printed on thin, machine-made paper. Some prints were trimmed and mounted on another sheet. Berres may have used ink made with finely ground black graphite pigment.55 This would be ink similar to that used by the Danish photographer and inventor Christian Piil (1804-1884) to print etched daguerreotypes in the eighteen-fifties.56 The overall dark grey tonality and slight metallic sheen that characterizes Berres's prints is almost comparable to that of a pencil drawing, a property that Piil noticed in his prints, too.

Recreating Berres's process provided answers to some questions but also created new ones. Experimentation was a useful way of getting a real impression of the difficulties Berres probably encountered when developing his technique. Despite the initial enthusiasm about the simplicity of the process, however, etching daguerreotypes is quite complex in practice. The end result can be affected by the purity of the chemicals and the condition and age of the plate, but also by seemingly trivial practical modifications to the original instructions. Other recipes for etching daguerreotypes, such as those published by Donné, Fizeau and Piil give a good indication of how unpredictable the process could be and how difficult it was to standardize it.

An Intriguing Legacy

The competition to find a method of printing from daguerreotypes between Joseph Berres and the French physician Alfred Donné had the patriotic overtones so typical of the era.⁵⁷ While Berres conceded Donné's priority, he argued that it was only his method that had actually made the process practicable. Not once did he mention Hippolyte Fizeau's much more

Fig. 21 MARINUS ORTELEE, View of the Rijksmuseum, 2016. Etched pure silver daguerreotype, 178 x 130 mm. Amsterdam, Rijksmuseum.

Fig. 22 Print from this plate (fig. 21), 178 x 130 mm (image). sophisticated etching techniques, in use between 1840 and 1845, which resulted in large numbers of prints of comparatively high quality. However, Fizeau's process was patented and so restricted in its use.58 Berres, on the other hand, was not interested in making a profit: 'By thus laying open my system to the scientific world, I hope to prove my devotion to the arts and sciences, which can end only with my life.'59 He even declared, by means of a botanical metaphor, that he was seeking to give his 'saplings' into the care of printing professionals, who might make the process grow.60

Despite their capability of reproducing with the 'minutest exactness',61 it didn't take long for Berres's and others' early etching processes to be dismissed as a curiosity.⁶² Daguerre had 'loudly expressed his displeasure upon the subject' and declared 'the utter impossibility of ever attaining any perfection in etching, and, consequently, in multiplying, his pictures'.63 William Henry Fox Talbot (1800-1877), who owned one of Berres's prints, remarked in 1853 that it had 'no halftints or gradations of shade - the want of which produces a harsh effect'; Fizeau's prints, on the other hand, were 'beautifully distinct', and yet the process had been 'discontinued, owing to the great uncertainties which attended it'.64 This lack of mid-tones was an insurmountable deficit of the printed daguerreotype. Our own recreation experiments demonstrated that, while the theory of directly etching a daguerreotype is more or less selfevident, in practice the fine image particles that form the image on the silver surface are simply not robust enough to resist acid. Talbot's own photoglyphic engraving technique, introduced in 1858, avoided the daguerreotype altogether: a positive paper print was placed in contact with a light-sensitive gelatine layer on a sheet of metal and exposed to daylight; the metal plate was then etched using

the gelatine as a resist. By employing an aquatint grain, Talbot also avoided the mid-tone problem, leading the way to a host of industrially successful dichromate/gelatine-based photomechanical processes such as collotype (early eighteen-seventies), photogravure (late eighteen-seventies) and halftone relief printing (eighteeneighties).⁶⁵ The general demise of the daguerreotype process in the eighteen-sixties finally rendered its use as an etched printing plate obsolete.

One cannot help but wonder what route Berres would have taken had he not been hindered by serious illness from 1843 onwards. He passed away at the age of forty-eight on Christmas Eve 1844.66 A year later, his extensive library was sold at auction.67 We might well assume that, as a good nineteenthcentury scientist, Berres kept rigorous laboratory notebooks; however, attempts to find them have so far been unsuccessful, even in the archives of his last place of work, the University of Vienna. Of the hundreds of prints that Berres claimed to have made. a mere forty-eight have been found so far in our on-going survey (see Appendix I). Although it is probable that most of his prints and plates no longer exist, there is still a chance that some remain unidentified in private and institutional collections; the characteristics of his technique presented here might help identify those objects. Did Berres ever get around to etching and printing a photomicrograph daguerreotype - in the service of science - as he had originally planned to do? He did prove, in the era before photomechanical printing, that photography, in the form of the intrinsically unique daguerreotype plate, could actually be multiplied and used to illustrate publications, and this will remain his legacy. It is to be hoped that further research will expand our understanding of his pioneering role in printing photographs in ink.

ABSTRACT

Following Alfred Donné in Paris, the Austrian Joseph Berres was the second person in history to convert unique daguerreotypes into intaglio printing plates by etching them in acid and then printing them in ink on paper. Berres's experiments culminated in the booklet Phototyp nach der Erfindung des Professors Berres in Wien (1840), which is considered the first photomechanically illustrated publication. Today, *Phototyp* is recognized as a key work in the pioneering combination of photography and traditional printmaking as a means of disseminating visual information in the midnineteenth century. In this study, the four prints in the Rijksmuseum's copy of Phototyp, one of only three known remaining copies worldwide, were compared to prints found in other collections. The survey revealed that far fewer prints exist today than were originally produced. The Rijksmuseum prints were also analysed by microscopy and both X-ray and Infrared Spectroscopy. These findings were helpful in the ensuing re-creation of Berres's process using newly made daguerreotypes. In practical terms, Berres's process turned out to be far more complex to carry out than his recipes implied. Nevertheless, this endeavour resulted in a better understanding of the materials and methods involved, knowledge that may help in identifying more Berres prints in other collections in the future.

NOTES

- * Acknowledgements: Marinus Ortelee (daguerreotypist), Mattie Boom, Hans Rooseboom, Tamar Davidowitz, Ellen van Bork, Malika M'rani Alaoui, Henni van Beek, Tine Thörig, Katrin Keune (Rijksmuseum), Ineke Joosten (Cultural Heritage Agency of the Netherlands), Tom Callewaert (Delft University of Technology), Silvia Settimi (Indian National Trust for Art and Cultural Heritage, Bangalore), Andreas Gruber (Wien Museum), Barbara Kühnen (Albertina), Johan de Zoete (independent researcher), Ad Stijnman (independent researcher), Heinz and Marjorie Jürgens (translators).
- Berres was awarded the title Edler von Perez by Emperor Ferdinand I on 14 December 1842 ('Berres-Perez, Edler v.', in Genealogisches Taschenbuch der Ritter- und Adels-Geschlechter, vol. 1, Brünn 1870, p. 27).
- 2 Walter Goldinger, 'Zur Wissenschaftsförderung im österreichischen Vormärz', Mitteilungen des Instituts für österreichische Geschichtsforschung 71 (1963), pp. 408-19.
- 3 Joseph Berres, Anatomie der mikroskopischen Gebilde des menschlichen Körpers: Anatomia partium microscopica rum corporis humani, Vienna 1837. This book was awarded a gold medal by King William 1 of the Netherlands ('Binnenland', Nieuwe Amsterdamsche Courant en Algemeen Handelsblad 2126, 28 August 1838, second [unnumbered] page).
- 4 Hyrtl and Voigt are also known to have engraved and lithographed these drawings. See inscriptions under some of the plates in

Anatomie der mikroskopischen Gebilde, for example, 'Ch. Voigt del.' and 'J. Hyrtl sculp.'

- 5 Joseph Hyrtl, 'Professor Joseph Berres', in Vergangenheit und Gegenwart des Museums für menschliche Anatomie an der Wiener Universität, Vienna 1869, pp. LXXI, LXXVI.
- 6 'Non conscripsi ad narrandum, sed ad probandum'. Berres, 1837 (note 3), unnumbered page. Berres's phrase is a clever twist on Quintilian: 'Historia ... scribitur ad narrandum, non ad probandum...' [History is written in order to narrate, not to prove]. (Marcus Fabius Quintilianus, *De Institutione oratoria*, book x, chapter 1, c. 95 AD, p. 31).
- 7 '... ihre wahre und volle Anwendbarkeit im praktischen Leben und im Gebiete der Naturwissenschaften...'. Joseph Berres, 'Ueber das Hydro-Oxygen-Gasmikroskop', *J.C. Dingler: Polytechnisches Journal* 76 (1840), pp. 78-79, esp. p. 78.
- 8 Other Fürstenhof participants included the physicists and opticians Joseph Petzval (1807-1891), Friedrich Voigtländer (1812-1878), Christian Voigt (1808-1890), Erwin Waidele (c. 1819-1879) and Wenzel Prokesch (1800-1863). See Maren Gröning and Monika Faber, *Inkunabeln einer neuen* Zeit. Pioniere der Daguerreotypie in Österreich 1839–1850, Vienna 2006, pp. 21-32.
- Joseph Berres, 'Wissenschaftliche und Kunstnachrichten: Daguerreotypie in Wien', *Wiener Zeitung*, 23 June 1841, pp. 1293-94; Joseph Berres, 'Wissenschaftliche und Kunstnachrichten: Daguerreotypie in Wien', *Wiener Zeitung*, 24 June 1841, pp. 1301-02;

Joseph Berres, 'Dr. Berres, über die Verbesserung der Camera Obscura und die Fortschritte in der Erzeugung der Lichtbilder', J.C. Dingler: Polytechnisches Journal 79 (1841), pp. 156-57.

- 10 'Bey dem ersten Anblicke eines heliographirten [sic] Bildes...'. 'Wissenschaftliche Nachrichten. Fixirung [sic] und Druck Daguerre'scher Bilder', Wiener Zeitung, 3 May 1840, p. 833.
- 11 'Wissenschaftliche Nachrichten' 1840 (note 10); Berres 1840 (note 7), pp. 78-79.
- 12 'Siebzehnte Versammlung am 29. Februar 1840', in Verhandlungen der k.k. Gesellschaft der Aerzte zu Wien, von Entstehung der Gesellschaft bis zum Schlusse des dritten Gesellschaftsjahres, Vienna 1842, pp. 48-49.
- 13 'zart und vergänglich'. 'Wissenschaftliche Nachrichten' 1840 (note 10).
- 14 'Attempts at engraving the daguerreotype pictures', *The Athenaeum* 624 (October 1839), pp. 780-81.
- 15 Alfred Donné, Transformation en planches gravées des images formées par le procedé Daguerre', in *Comptes Rendus hebdomadaires des séances de l'Académie des sciences, Paris*, Paris 14 October 1839, pp. 485-86.
- 16 'Wissenschaftliche Nachrichten' 1840 (note 10).
- Ioseph Berres, 'Fine arts. Photogenic art: Engraving', *The Literary Gazette; and Journal* of the Belles Lettres, Arts, Sciences, &c 1218 (23 May 1840), pp. 331-32, esp. p. 331.
- 18 Berres 1840 (note 17), p. 331.
- 19 Joseph Berres, 'Ueber das Aezen und Abdruken [sic] von Daguerre's Lichtbildern', J.C. Dingler: Polytechnisches Journal 77 (1840), pp. 316-18, esp. p. 317. The reference does not explicitly explain whether Berres actually etched this image or just photographed it.
- 20 Berres 1840 (note 19), p. 317.
- 21 Berres 1840 (note 19), pp. 317-18.
- 22 Berres 1840 (note 19), p. 317.
- 23 'Wissenschaftliche Nachrichten', Wiener Zeitung, 18 April 1840, p. 737.
- 24 'Wissenschaftliche Nachrichten' 1840 (note 10).
- 25 Berres 1840 (note 19), p. 317; 'Wissenschaftliche Nachrichten', Wiener Zeitung, 3 August 1840, p. 1479.
- 26 'Berres trovò il modo di moltiplicarle all'infinito'. Gaetano Brey, 'Daquerreotipo', in Dizionario Enciclopedico Tecnologico-Populare, vol. 2, Milan 1844, p. 182.
- ²⁷ 'Wissenschaftliche Nachrichten. Versammlung deutscher Naturforscher und Aerzte', *Wiener Zeitung*, 26 September 1840, p. 1828;
 ⁶Our weekly gossip', *The Athenaeum* 699 (20 March 1841), p. 227; 'Wissenschaftliche

Nachrichten', *Wiener Zeitung*, 22 December 1841, pp. 2647-48.

- 28 Confirmed in Josef Maria Eder, Ausführliches Handbuch der Photographie, vol. 1, part 1: Geschichte der Photographie, Halle (Saale) 1905, p. 369; Hermann Krone, Photographische Urmethoden, Leipzig 1985, p. 44.
- 29 J. Davy & Sons auction, no. 839, 'Berres (Dr. J.), Geschichtliche Bemerkungen über Photoyp, 3 photographs, with autograph of Dr. Berres. Wien, 1840', in Catalogue of the first Portion of the Humboldt Library, London 1863 or 1865, p. 65. This copy of Phototyp has two handwritten dedications to Alexander von Humboldt in Berres's handwriting.
- Joseph Berres, 'Fixation und Druck von Daguerre's Lichtbildern', *Allgemeine Zeitung* 231 (18 August 1840), Beilage, pp. 1833-34.
- 31 Freek Heijbroek, 'De herkomst van een zeldzaam fotoboekje', *De Boekenwereld, Rijksmuseum Special* 33 (October 2017), no. 3, p. 47. For more details, see Koninklijk-Nederlandsche Instituut van Wetenschappen, Letterkunde en schoone Kunsten, 'Openbare vergadering der vierden klasse', in *Verslagen en mededelingen over de jaren 18*42, vol. 15, The Hague 1843, pp. 43-45.
- 32 Eder 1905 (note 28), p. 370; Erich Stenger, 'Joseph von Berres und die Frühgeschichte der Photographie in Wien 1840-1841', *Photographische Korrespondenz* 68 (1932), pp. 68-75; Helmut and Allison Gernsheim, *L. J. M. Daguerre: The History of the Diorama* and the Daguerreotype, New York 1956 (second revised edition), p. 107.
- 33 'Meine tiefst geäzte Silberplatte, ..., habe ich bereits 310mal [sic] abdrucken lassen'. Joseph Berres, 'Neue Aufschlüsse über das Daguerreotyp', J.C. Dingler: Polytechnisches Journal 81 (1841), pp. 149-57, esp. p. 156. In the same article, Berres also claimed that he could pull 310 more prints in addition to the 310 already made from the plate of St Stephen's Cathedral. In 1842, Heinrich Prey was commended for his outstanding printing of Berres's etched daguerreotypes, so he had probably been working with Berres since 1840. See 'Aus der Kunstwelt', Allgemeine Theaterzeitung, 10 May 1842, p. 496.
- 34 'der Zartheit der Gegenstände angepaßte Drukerpresse [sic]', 'ungemein feine, intensive Drukerschwärze [sic]'. Berres 1840 (note 19), p. 318.
- 35 Due to their narrow band of sensitivity to light, daguerreotypes could not render clouds in a blue sky.
- 36 The photographs of Vienna may have been taken by Andreas von Ettingshausen (Gröning and Faber 2006 (note 8), pp. 37, 109).

- 37 Joseph Berres, 'Photogenic etching', The Literary Gazette; and Journal of the Belles Lettres, Arts, Sciences, &c 1233 (5 September 1840), pp. 581-82, esp. p. 582.
- 38 'Miscellaneous Daguerreotype Engraving', The American Repertory of Arts, Sciences, and Manufactures 2 (September 1840), p. 141.
- 39 'tief geätzt', found, for example, as part of the engraved caption of a print of *Venice as It Was*, Vienna, Albertina, inv. no. DG18699.
- 40 The other plate associated with Berres, in the Albertina, is a steel plate for printing *Ferdinand's Bridge* as a photogravure reproduction, probably used for Eder 1905 (note 28), p. 370.
- 41 Berres 1841 (note 33), p. 154; Anton Martin, *Repertorium der Photographie*, vol. 2, Vienna 1846, p. 75.
- 42 'v. d. Originalplatte vorletzter Abdruck'.
- 43 See Appendix I, no. 18, for listings of all of the *Venice as It Was* prints, some of which feature an engraved inscription.
- 44 Franz Theyer, 'Galvanopl. Copie einer von Prof. v. Berres geätzten Daguerreotyp-Platte. Abdruck. – Druck- und Reliefplatte', in Verzeichniss der bei Gelegenheit der 21sten Versammlung deutscher Naturforscher und Aerzte in Grätz aufgestellten Producte der Galvanoplastik und Galvanographie aus Franz Theyer's erstem galvanoplastischen Laboratorium in Wien, No. 905, Vienna 1843, p. 4. See also the inscription in the Appendix, no. 18.
- 45 'Photography', *The Literary Gazette; and Journal of the Belles Lettres, Arts, Sciences,* &c 1215 (2 May 1840), p. 285.
- 46 See, for example, 'Wissenschaftliche Nachrichten' 1840 (note 10).
- 47 Joseph Berres, 'Ueber die Vervielfältigung der Daguerre'schen Lichtbilder durch den Druck', Justus Liebigs Annalen der Chemie und Pharmacie 36 (1840), no. 3, pp. 337-43.
- 48 Berres 1840 (note 47), p. 338.
- 49 Marinus J. Ortelee, daguerreotypist, Kapelle, Netherlands.
- 50 Fizeau's gilding method, announced in Paris on 10 August 1840, was only published in Austria on 28 August 1840. See Hippolyte Fizeau, 'Note sur un moyen de fixer les images photographiques', in *Comptes Rendus hebdomadaires des séances de l'Académie des sciences, Paris*, Paris, 10 August 1840, p. 237; 'Wissenschaftliche Nachrichten', *Wiener Zeitung*, 28 August 1840, p. 1625.
- 51 Berres 1840 (note 17), p. 332.
- 52 'Daguerreotype Engraving' 1840 (note 38).
- 53 Berres 1840 (note 17), p. 332; Joseph Berres, 'Method of permanently fixing, engraving, and printing from daguerreotype pictures', *The Athenaeum* 656 (23 May 1840), p. 419.

- 54 Berres 1840 (note 47), pp. 339-340.
- 55 X-Ray Fluorescence Spectroscopy analysis performed on the RMA prints suggests that the ink colourant is carbon-based. ATR-Fourier Transfer Infrared analysis indicates that the ink binder is based on wax or oil.
- 56 Piil's ink was composed of graphite, yellow beeswax and Venetian turpentine. Christian Piil, Über das Ätzen und Abdrucken von Daguerreotyp-Bildern, Vienna 1855, p. 69.
- 57 Joseph Natterer, 'Wissenschaftliche Nachrichten. Daguerreotypie in Paris und Wien', *Wiener Zeitung*, 18 March 1842, pp. 577-78.
- 58 Fizeau received both a French and a British patent for his process in 1843. Helmut and Allison Gernsheim, 'Photo-Engraving', in idem, The History of Photography from the Earliest Use of the Camera Obscura in the Eleventh Century up to 1914, London 1955, p. 358.
- 59 Berres 1840 (note 17), p. 332.
- 60 'Schößlinge'. Joseph Berres, Geschichtliche Bemerkung (declaration accompanying Phototyp), 3 August 1840.
- 61 'Method of permanently fixing engraving and printing from Daguerréotype pictures', *The Mirror of Literature, Amusement, and Instruction* 1007 (30 May 1840), p. 364.
- 62 '... ils sont déjà très-curieux, et ils ont démontré que la gravure est possible'. Charles-Louis Barreswill and Alphonse Davanne, 'Applications de la photographie', in *Chimie photographique*, Paris 1864, p. 271.
- 63 Berres 1840 (note 37), p. 581.
- 64 William Henry Fox Talbot, 'Photographic engraving', *The Athenaeum* 1328 (9 April 1853), pp. 450-51.
- 65 William Henry Fox Talbot, 'Description of Mr. Fox Talbot's New Process of Photoglyphic Engraving', *Photographic News* 1, (1858), no. 7, pp. 73-75.
- 66 'Verstorbene zu Wien', *Wiener Zeitung*, 31 December 1844, p. 2792.
- 67 'Bücher-Licitation', Wiener Zeitung, 25 November 1845, p. 2524.

APPENDIX I

Prints and Plates

Prints and plates associated with Joseph Berres (1796-1844), including objects that have not yet been found, ordered chronologically and by subject. Unless otherwise mentioned, given dimensions correspond to: image, plate mark, sheet (all in mm).

- Cross-Section of the Aristolochia [Durchschnitt der Aristolochia]¹
 25 February 1840
 With Andreas von Ettingshausen (1796-1878) and Carl Schuh (1806-1863)
 No plates or prints found to date
- Cross-Section of a Clematis Stem [Querschnitt durch den Stängel einer Clematis]
 4 March 1840
 With von Ettingshausen, Schuh and Simon Plößl (1794-1868)
 - ALB Foto2004/63 Daguerreotype

Plate 160 x 210

3. Cross-Section of a Plant [Pflanzendurchschnitt]² 5 April 1840

Possibly similar to subjects no. 1 and 2³ No plates or prints found to date

4. Female Figure [Frauenbild]⁴

11 April 1840 Reproduction of a copper engraving by an unknown artist No plates or prints found to date

5. The Smugglers [Die Schwärzer]⁵

12 April 1840

Reproduction of a copper engraving featuring a 'man keeping watch', possibly by Frederick Bacon (1803-1887), after the painting *The Smugglers Visit* by David Wilkie (1785-1841)⁶ No plates or prints found to date

6. Girl with a Butterfly [Das Mädchen mit dem Schmetterling]⁷

30 April 1840

Reproduction of a copper engraving by Franz Xavier Stöber (1785-1858), after the painting *Psyche*/*Portrait of a Young Lady* by Karl Agricola (1779-1852)⁸

RMA BI-B-2644-2

T 99 X 72, FP 166 X 106, M 293 X 222 Signed, lower centre: *Berres* Inscribed, lower centre: 14.^{te} Abd In RMA Phototyp

ABBREVIATIONS

Institutions

- ALB: Albertina, Vienna
- BAP: Musée des Beaux-Arts, Pau
- BEL: Belvedere Museum, Vienna
- BL: British Library, London
- BN: Biblioteka Narodowa, Warsaw
- GEM: George Eastman Museum, Rochester (NY)
- GRI: The Getty Research Institute, Research Library, Los Angeles (CA)
- нк: Hamburger Kunsthalle, Hamburg
- кнм: Kunsthistorisches Museum, Vienna
- мд: Moravská Galerie, Brno
- ML: Museum Ludwig, Cologne
- NYPL: New York Public Library, New York (NY)
- RHK: Dr R. H. Krauss Collection, Stuttgart
- кма: Rijksmuseum, Amsterdam
- see: Helfried Seemann Collection, Vienna
- sgs: Staatliche Graphische Sammlung, Munich
- SKD: Staatliche Kunstsammlungen, Dresden
- wм: Wien Museum, Vienna

Print type: intaglio print from etched daguerreotype

- FP: with false plate mark
- M: mounted to sheet
- NP: no plate mark
- T: trimmed image
- тр: trimmed plate mark

[where no abbreviation used: standard untrimmed print with original plate mark]

 St Stephen's Cathedral [Stephansdom]⁹ 8 July 1840

View of St Stephen's Cathedral photographed from the old university astronomical observatory, Vienna, attributed to von Ettingshausen¹⁰

Entire image

ALB F0t0GLV2000/26171

158 x 119, 165 x 126, 300 x 225 Signed, lower centre: *Berres* Inscribed, lower right: *1840* Blind-stamped, lower centre: Berres coat of arms

SEE

159 x 119, 165 x 126, 330 x 250 Inscribed, lower left: *Nach der Natur*

Prints with cropped image and engraved caption¹²

Engraved caption, lower centre: *Der Dom zu St. Stephan in Wien| DAGUEROTYP* [*sic*]/ *Vom Professor Dr. Berres nach eigener Erfindung| geäzt und zum Druck befördert| am 8. July 1840.* Blind-stamped, lower centre: Berres coat of arms (all except SKD and WM prints)

> ALB FotoGLV2000/1719 99 x 120, 164 x 126, 260 x 207 In Alb *Phototyp*

HK 1981/84 99 x 120, 165 x 125, 310 x 224

SGS 256200 D 99 x 120, 165 x 125, 306 x 223

SKD D 1927-20 99 x 120, 165 x 125, 170 x 130

WM HMW-42252

99 x 120, 165 x 125, 293 x 224 Inscribed, lower right: *1840* Inscribed, on verso, lower centre: *Druckversuche*

Trimmed prints

RMA BI-B-2644-3

т 86 x 85, NP, M 225 x 155 Signed, lower centre: *Berres* Inscribed, lower right: 2[17?].^{se} Abd. In RMA Phototyp

BL 1269.e.26¹³ T 75 x 83, FP 165 x 108, M 267 x 211 In BL *Phototyp* 8. View of Vienna (?)¹⁴

Before August 1840 (?) View of buildings among trees by an unknown photographer

SEE

120 x 164, 150 x 180, 180 x 275 Inscribed, lower left: *Nach der Natur*; lower right: *3V* Blind-stamped, lower centre: Berres coat of arms

9. Judith and Holofernes [Judith en Holopherne]

Before August 1840 Reproduction of an engraving by Jean Pierre Marie Jazet (1788-1871), after a painting by Horace Vernet (1789-1863) (BAP)

BL 1269.e.26

T 119 X 101, FP 166 X 108, M 267 X 211 Signed, lower centre: *Berres* Inscribed, lower centre: *An*/ [...] *Seine Exzellenz den Herrn Geheimrath von*/ *Humbold.* [sic] In BL *Phototyp*

RMA BI-B-2644-1

т 124 x 102, FP 165 x 108, M 293 x 222 Signed, lower centre: *Berres* Inscribed, lower right: 40.^с Ab. In кма Phototyp

NYPL 106PH1349.041

T 123 X 101, FP 165 X 108, M 298 X 221 Signed, lower centre: *Berres* Inscribed, on verso, lower right: *für die Redaction des Ateneums* [sic] in London

ALB FOTOGLV2000/1721

т 125 х 101, fp 167 х 109, м 293 х 224 In alb *Phototyp*

WM HMW-100267 T 119 x 100, FP 166 x 108, M 299 x 222 Inscribed, on verso, lower left: *Druckversuche*

10. The Monastery Soup [Die Klostersuppe]

Before August 1840 Reproduction of a steel engraving by Stöber (BN, inv. no. g.53083/Sz), after a painting by Josef Danhauser (1805-1845) (BEL, inv. no. 2088)

RMA BI-B-2644-4

т 95 x 130, NP, M 293 x 206 Signed, lower centre: *Berres* Inscribed, lower centre: 25.^{се} Abd Blind-stamped, lower centre: Berres coat of arms In RMA *Phototyp*

II. Academy of Sciences [Akademie der Wissenschaften] Before August 1840 View of the façade of the Academy of Sciences, Vienna, attributed to von Ettingshausen

BL 1269.e.26 T 119 x 87, FP 165 x 108, M 267 x 211 Signed, lower centre, within image: *Berres* In BL *Phototyp*

ALB Fotoglv2000/1720

106 x 80, 123 x 92, 297 x 223 In Alb Phototyp

NYPL 106PH1349.040

106 x 80, 123 x 90, 294 x 223 Signed, lower centre: *Berres*

12. Ferdinand's Bridge [Die Ferdinandsbrücke]¹⁵

Before August 1840 View of Ferdinand's Bridge, Vienna, unknown photographer

bl 01838 (la6148)

T 103 x 122, FP 107 x 164, M 200 x 283 Signed, lower centre: *Berres* Inscribed, lower centre: *A Monsieur Talbot*/*a*/*Londres*

ALB FOTOGLV2000/1717

T 109 X 123, NP, M 219 X 294 Inscribed, lower centre: *Die Ferdinandsbrücke* In ALB *Phototyp*

SEE T 115 x 120, FP 140 x 145, M 210 x 290 Inscribed, lower left: *Nach der Natur*

13. Ferdinand's Bridge [Die Ferdinandsbrücke],

alternative view Before August 1840 View of the Ferdinand's Bridge, Vienna, unknown photographer

SEE

T 105 x 105, FP 170 x 110, M 300 x 215 Inscribed, lower left: *Nach der Natur*

14. Emperor Francis [Kaiser Franz]¹⁶

1840-44

Reproduction of a copper engraving after a portrait of Emperor Francis (no Roman numerals given) No plates or prints found to date

15. Cupid Carving a Bow [Amor als Bogenschnitzer] 1840-45 Attributed to Berres and Axmann Reproduction of a steel engraving by Paul Gleditsch (1793-1872), after a painting by Il Parmigianino (1503-1540) (KHM)

SEE

Before August 1840 110 x 86, FP 147 x 107, 270 x 180 Inscribed, lower left: *Nach einem Kupferstich*

ALB FOTOGLV2000/1718

Before August 1840 105 x 86, FP 148 x 106, 273 x 183 In Alb *Phototyp*

MG C2486

м**g** с2485

c. 1845

Each print: 115 x 85, 150 x 108, 185 x 143 Dark background and reworked image details on both prints

Portraits of Living Persons [Bildnisse lebender Personen]¹⁷

Before July 1841 No plates or prints found to date

17. Portrait test by Fr. Leybold [Porträtversuch v. Fr. Leybold]¹⁸

1843 Attributed to Berres and Axmann Possible reproduction of work by either Johann Friedrich (1755-1838) or Eduard Friedrich (1798-1879) Leybold In von Metternich copy of *Phototyp* No plates or prints found to date

18. Venice as It Was [Venedig wie es war]¹⁹

1843-46 Attributed to Berres and Axmann Reproduction of a lithograph by Adolph Karst (1815-1868) after a painting by Friedrich Hohe (1802-1870), copying a watercolour by Carl Werner (1808-1894)³⁰

wм нмw-56447

1843 (reworked until 1846) Etched daguerreotype, electroplated and reworked; or copper electrotype of an etched daguerreotype Image 131 x 101, plate 168 x 119 In association with Axmann, Franz Theyer (1809-1871) and Heinrich Prey (c. 1813-1873) Engraved title, upper centre: Venedig wie es war. Engraved caption, lower centre: Erste Leistung./ DAGUERREOTYP,/ nach eigenen Erfindungen/ geätzt v. Professor Joseph Edlen von Berres,/ tief geätzt v. Joseph Axmann k.k. Kupferstecher./ Multipl. in F. Theyer's galv. art. Anstalt in Wien. Gedruckt bei H. Prey.

JOSEPH BERRES'S PHOTOTYP: PRINTING PHOTOGRAPHY IN THE SERVICE OF SCIENCE

Early state prints

ALB FOTOGLV2000/3429

129 x 100, 165 x 117, 229 x 169 Inscribed, on verso, lower right: *14. Janner* Inscribed, upper right, on a label: *Sammlung der Photograp[hischen Gesellschaft in Wien] | No. 1[...8.]* Printed, lower left, on a label: *Versuch | die Daguerreotypplatte tief zu ätzen und | hievon zu drucken, von Prof. Dr. Berres| in Wien, 1840* Printed daguerreotype plate hallmark (inverted), upper left: MACHTS²¹

ALB Hist. No. 436²² 130 x 100, TP, 165 x 116 Inscribed, lower centre: 14' Januar 843

Later state prints

ALB Hist. No. 435

130 x 100, TP, 165 x 115 Inscribed, lower centre: *15 April 843*.

MG C2505 130 x 100, NP, 160 x 108 Inscribed, lower centre: 15' April 843.

ALB Hist. No. 434 130 x 100, TP, 153 x 112 Inscribed, lower centre: 20 April 843

ALB Hist. No. 437 130 x 100, 165 x 116, 274 x 178 Inscribed, lower right: *15. Juli 1843.*

ALB FOTOGLV2000/3428

130 x 101, 167 x 117, 230 x 168 Inscribed, lower centre: Im Jahre 1839 gleich nach Daguerre's großer Endeckung, [...] es Prof. Berres die/ Daguerreotype zu ätzen, und später mit Beihilfe d. Kupferstechers Jos. Axmann/ zu vollenden. A. R. v. Pager 18./11. 59. Inscribed, upper left, on a label: [Sammlung der Photographisc]hen Gesellschaft in Wien/ [No. 1...]8.

ALB DG18698 129 x 101, 165 x 117, 194 x 140

NYPL 106PH1349.042 130 x 102, 167 x 119, 357 x 275 Signed, lower right: *Prof de Berres*

MG C2503 130 x 100, 168 x 120, 307 x 238 Inscribed, lower centre: 1846. Venedig wie es war. Geätzte Daguerreotypie

MG C2506 130 x 100, 170 x 120, 234 x 170 Later state prints with engraved title and caption (see plate WM HMW-56447)

ALB DG18699 129 x 101, 165 x 117, 195 x 139

WM HMW-99018 130 x 100, 166 x 117, 352 x 277 Inscribed, on verso, lower centre: *Druck*[...]

MG C2504

130 x 100, 167 x 120, 242 x 174 Inscribed, lower centre: 5" Febr 846 v. d. Originalplatte vorletzter Abdruck

19. Joseph Square [Josephsplatz]

July 1844 Attributed to Berres and Axmann View of equestrian monument to Joseph 11, Vienna, unknown photographer

ALB DG2006/173

121 x 144, 121 x 144, 176 x 272 Inscribed, lower centre: *I*^{tr} July 1844.

MG C2476 122 x 144, 122 x 144, 168 x 203 Inscribed, lower centre: *1*^{tr} *July.* 844.

ALB DG18697 120 x 143, 120 x 143, 157 x 192 Hand-coloured

MG C2540

122 x 145, 122 x 145, 167 x 203 Inscribed, lower centre: 6^{tr} July 2 Tage vor der Abreise des/ Hrn. Dr. v. Berres [...] übergeben [...] solchen [...].

MG C2539 122 x 145, 122 x 145, 134 x 156

20. Joseph Square [Josephsplatz], alternative view

1844? Attributed to Berres and Axmann View of equestrian monument to Joseph 11, Vienna, unknown photographer

SEE

105 x 130, 125 x 160, 205 x 230 Blind-stamped, lower centre: Berres coat of arms Inscribed, lower left: *Nach der Natur*

APPENDIX II

Phototyp Booklets

he booklets found to date have three printed text pages entitled *Geschichtliche Bemerkung*, dated 3 August 1840. The quantity and subjects of the included prints vary.

1. 1840 booklets

BL 1269.e.26

Three prints Inscribed, front cover, upper edge: Sr Excellenz Humboldt zu Berlin

RMA BI-B-2644

Four prints Includes handwritten letter (two pages), dated 17 December 1840

ALB GLV3232

Five prints Includes one loose printed text page entitled *Nutzanwendung der Daguerreotypie*, dated 16 November 1841

2. Auctioned booklets, not found to date

Von Westenholz copy²³ Undated Four prints

Von Metternich copy²⁴

After 1841-before 1843 Five prints (two of which are attributed to Axmann)

3. 1974 facsimile copies²⁵

GRI, part of the Beaumont and Nancy Newhall papers²⁶

ML, part of the Agfa Foto-Historama collection27

Private collector, this copy shown in Csók István Gallery, Székesfehérvár, Hungary, in 1979²⁸

RHK²⁹

- NOTES
- I Joseph Berres, 'Ueber das Aezen und Abdruken [sic] von Daguerre's Lichtbildern', J.C. Dingler: Polytechnisches Journal 77 (1840), pp. 316-18, esp. p. 317; 'Siebzehnte Versammlung am 29. Februar 1840', in Verhandlungen der k.k. Gesellschaft der Aerzte zu Wien, von Entstehung der Gesellschaft bis zum Schlusse des dritten Gesellschaftsjahres, Vienna 1842, pp. 48-49.
- 2 Berres 1840 (note 1), p. 317.
- 3 Petra Trnková, 'Stašek's Cross-Section of a Plant', *Daguerreotype Journal* 2 (2015), pp. 38-47.
- 4 Berres 1840 (note 1), p. 317. 5 Berres 1840 (note 1), p. 317.
- 6 'wachhaltende Mannsperson'. Berres 1840 (note 1), p. 317.
- 7 Berres 1840 (note 1), p. 317.
- 8 Leo Grünstein, Die Bildnisminiatur und ihre Meister: Die Sammlung Professor Dr. Emerich Ullmann, Vienna 1925. See Villa Nuova Fine Arts website: http://villanuova.eu/blogs/blog/ Very-rare-published-miniatures-from-the-oldcollection-of-Dr-Emerich-Ullmann-Austrian-School-Part-1 (consulted 19 August 2017).
- 9 Berres 1840 (note 1), p. 317.
- 10 Maren Gröning and Monika Faber, Inkunabeln einer neuen Zeit. Pioniere der Daguerreotypie in Österreich 1839-1850, Vienna 2006, p. 109.
- II None of the SEE prints are individually catalogued.
- 12 A similar print might have also been part of the Collection of Bruno Bischofersberger, Küsnacht. It is copied in the GRI facsimile copy of the *Phototyp*. The original print has not been found to date.
- 13 All prints in the BL *Phototyp* have the same inventory number.
- 14 Just before August 1840, Berres made prints of 'different views of the city of Vienna' (Joseph Berres, 'Photogenic etching', *The Literary Gazette; and Journal of the Belles Lettres, Arts, Sciences, &c* 1233 (5 September 1840), p. 581).
- 15 A photogravure reproduction of this print is included in: Josef Maria Eder, *Geschichte der Photographie. Ausführliches Handbuch der Photographie*, vol. 1, part 1, Halle (Saale) 1905, p. 370. These reproductions are more common than the original prints and, when held as loose sheets in collections, might be mislabelled as original Berres prints. One print is held by GEM and three prints and one plate are at ALB.
- 16 H.R., 'Die Ausstellung der vervielfältigenden, zeichnenden Künste im k.k. Museum für Kunst und Industrie', Photographische Correspondenz. Organ der photographischen Gesellschaft in Wien 9 (1872), p. 143.
- 17 Joseph Berres, 'Neue Aufschlüsse über das Daguerreotyp', J.C. Dingler: Polytechnisches Journal 81 (1841), p. 156.

- 18 Sale, von Metternich Collection, Vienna (Gilhofer & Ranschburg), 13 November 1907, no. 64 (sale catalogue with handwritten notes digitally available through the Universitätsbibliothek Heidelberg).
- 19 Erklärung, 1846 (Printed declaration stating that Berres's widow was selling prints of Venice as It Was as a sort of subscription; a part of the profits financially supported students of medicine. This declaration may have accompanied each sold print).
- 20 The lithograph was published in Neue Malerwerke aus München 11, 1842. See Georg Kaspar Nagler, 'Werner, Carl', in Neues allgemeines Künstler-Lexicon oder Nachrichten von dem Leben und den Werken der Maler, Bildhauer, Baumeister, Kupferstecher, Formschneider, Lithograhen, Zeichner, Medailleure, Elfenbeinarbeiter, etc. 21, Munich 1851, pp. 300-302.
- 21 Hallmark of Austrian plate maker Franz Machts. See Daguerreotype Hallmarks Table: http://www.gri.it/daguereotypehallmarks-punzoni.html (consulted 10 October 2017).
- 22 All four *Hist. No.* prints listed here are in ALB's *Klebeband Ö.K. Axmann* 2 album.
- 23 Sale, von Westenholz Collection, Hamburg (Dr Ernst Hauswedell & Co), 2 February 1941, no. 335a.
- 24 Text dated 1841, Axmann prints dated 1843. Sale, von Metternich Collection, Vienna (note 18).
- 25 Likely made by Rudolf Skopec (1913-1975). Facsimile copies of *Phototyp* frequently have his stamp on them.
- 26 See GRI website: http://archives2.getty. edu:8082/xtf/view?docId=ead/920060/ 920060.xml;chunk.id=aspace_ref19_y02; brand=default (consulted 10 September 2017).
- 27 Klaus op ten Höfel, 'Die Entwicklung von Fotochemie und Fototechnik 1839 bis 1855', in 'In unnachahmlicher Treue': Photographie im 19. Jahrundert – ihre Geschichte in den deutschsprachigen Ländern, exh. cat. Cologne (Josef-Haubrich-Kunsthalle) 1979, p. 20.
- 28 Károly Karlovits and László Beke, 'The Beginnings of Photography in Hungary', Alba Regia: Annales Musei Stephani Regis xx. Az István Király Múzeum Évkönyve / Bulletin du Musée Roi Saint-Étienne: Székesfehérvár: Szent István Király Múzeum közleményei, 1983, p. 257.
- 29 See RHK website: www.photocoll.de/?suche= phototyp+nach&go=1&submit.x=o&submit. y=o&submit=Abschicken (consulted 2 September 2017).